

## ACCESSORIES CB1000R



# The bike that changed everything

After 5 consecutive titles in the World Grand Prix Road Racing Series, Honda decided to withdraw and turn toward its primary target: transfer the technology obtained in competition to develop high-performance consumer machines. After a first attempt with a 450cc, Honda released the CB750 Four in January 1969. The initial production forecast of 1,500 units a year became soon a monthly figure and then jumped to 3,000 units/month. By pushing the boundaries of performance, reliability and easy handling in motorcycles, Honda created a new class of Superbikes. The CB1000R is the modern expression of the same spirit that guides Honda engineers since decades.

The Dream CB750 FOUR, which hit the market in July 1969





## **ACCESSORIES PACKS**

	BLACK EDITION	K EDITION STANDARD EDITION			ALL EDITIONS	
	DESIGN	DESIGN	SPORT	SPECIAL	JOURNEY	PLUS
	08HME-MKJ-DESF	08HME-MKJ-DESZM	08HME-MKJ-SP	08HME-MKJ-FZM	08HME-MKJ-JP	08HME-MKJ-PP
Front Fender Panels	•	•				
Grip Ends	•	•				
Radiator Grill	•	•				
Rider Seat	•	•				
Pillion Seat	•					
Rear Seat Cowl		•		•		
Meter Visor		•		•		
Quick Shifter			•	•		
Clamp Cord			•	•		
Clutch Cover			•			
Tank Pad			•			
Tank Bag & Att					•	
Rear Seat Bag & Att					•	
Luggage Base & Att						•
Grip Heaters						•
PRICES	€1.168.00 €934.00	€1.295.00 <b>€1.036.0</b> 0	€969.00 €824.00	€1.299.00 <b>€1.039.00</b>	€228.00 €205.00	€599.00 €509.00



## **PERFORMANCE & DESIGN**



#### **QUICK SHIFTER\***

#### 08U70-MKJ-D00

By measuring the intensity of the shifting input, the quick shifter enables the rider to change gear without the need to operate the clutch lever or shut the throttle.

The system aids in upshifting and downshifting, maximizing the riding experience.



#### METER VISOR\*


#### 08R71-MKJ-E50

Meter visor fitted with a high quality aluminium panel to enhance the iconic look of the CB1000R.



#### GRIP ENDS SET 08F71-MKJ-E50


The Grip Ends give the CB1000R a sportier look while increasing the protection in case of fall.



#### FRONT FENDER PANEL KIT

#### 08F79-MKJ-D00

High quality aluminium panel to add to the front fender of the CB1000R.



#### SINGLE SEAT COWL\*

#### 08F80-MKJ-E80ZA

Seat cowl matching the colour of the bike, fitted with a high-quality aluminium panel.

To be installed instead of the passenger seat.

Available in colour \*R337M\* Bordeaux Red Metallic.



#### RADIATOR GRILL

#### 08F75-MKJ-E50

Made of robust stainless steel and featuring the CB1000R logo, the Radiator Grill helps in protecting against flying debri while allowing engine cooling.



#### WHEEL STRIPES SET

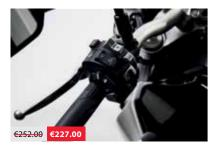
#### 08F74-MKJ-D00ZA

Personalize your bike with this easy to apply wheel stripes kit. Contains 3 strips for each wheel side for easy application and a perfect fit on both wheels.

\*Accessories already mounted on CB1000R Black Edition

cena še ni znana

## **COMFORT**



#### **GRIP HEATERS**

#### 08T70-MKJ-E50

Extremely slim heated grips set, operated through a switch located on the left hand grip and fully integrated with the rest of the motorcycle controls. Allows 5 different heat levels.



#### RIDER SEAT (ALCANTARA)

#### 08F76-MKJ-E50

Made of luxurious Alcantara material, this rider seat brings the ultimate level of comfort and seating grip.

#### PILLION SEAT (ALCANTARA)

#### 08F77-MKJ-E50

For a perfect match with the Alcantara rider seat, select this accessory seat which will bring the same level of comfort and grip to your pillion.

## **LUGGAGE**




#### **REAR SEAT BAG**

#### 08ESY-MKJ-STB18

A simple and functional rear seat bag specifically adapted to the tapered shape of the rear seat. Easy and stable mounting when installed with the attachment kit included:

- 15L Capacity that can be expanded to 22L
- Rain cover included
- Dimensions in mm (W x L x H): 355 x 365 x 243



#### TANK BAG KIT

#### 08ESY-MKJ-TKB18

A simple and functional tank bag adapted to the tank of the CB1000R. Clear pocket on top of the bag for easy smart phone storage. Attachment included provides a stable mounting that does not disturb the handling of the machine:

- 3L capacity
- Rain cover included
- Dimensions in mm (W x L x H): 178 x 285 x 130




#### LUGGAGE BASE KIT

#### 08ESY-MKJ-LB21

The luggage base replaces the pillion seat and provides a stable and sturdy surface where extra luggage can be attached to.






#### **CLUTCH COVER**

#### 08Z71-MKJ-E50

Add some protection and an extra touch of class to your CB1000R with this beautiful clutch cover.



#### NSC STYLE TANK PAD

#### 08P71-MKN-D50

New design developed specifically for the Neo Sport Cafe. Helps to protect the Tank paintwork from scratches and rubbing.



1000R

21YM location shown

#### INDOOR BODY COVER

#### 08P70-MKJ-D00

Black and grey indoor body cover specifically designed for the CB1000R. The body cover is made of durable polyester material to avoid scratches and dust while storing your bike.



The specific details of this brochure do not apply to any particular product supplied or offered for sale. Manufacturers reserve the right to arry specifications, including colours, with or without notice at such times in such manner as deemed appropriate. Major as well as minor changes may be involved. Every effort, however, is made to ensure the accuracy of the particulars contained in this brochure. Consult your Dealer for details regarding the specifications of any featured product. This publication shall not constitute — under any circumstances whatsoever — an offer by the Company to any individual. All sales are made by the Distributor or Dealer subject to and with the benefit of the standard Conditions of Sale and Warranty provided by the Distributor or Dealer, copies of which may be obtained upon request. While efforts are made to ensure specification accuracy, brochures are prepared and printed several months in advance of distribution and consequently cannot always immediately reflect either changes in specification or in some isolated cases the provision of a particular feature. Customers are always advised to discuss specific details with the supplying Dealer, especially if a selection is dependent upon one of the features advertised. Please contact your local dealer for information and specifications. Please note that the fuel consumption figures provided are results obtained by Honda under standardised testing conditions prescribed by WMTC. Tests are conducted on a rolling road using a standard version of the vehicle with only one rider and no additional optional equipment. Actual fuel consumption may vary depending on how you ride, how you maintain your vehicle, weather, road conditions, tyre pressure, installation of accessories, cargo, rider and passenger weight, and other factors. You accept that if you do go ahead and make a purchase or enter into any kind of transaction, whether for payment or not, you did so entirely in reliance on your own skill and judgement and not on that of anyone else

RIDE WITH STYLE Read the owner's manual thoroughly. Get to know your machine and its capabilities. Concentration assists anticipation.

Observe other road users' movements. Brake in plenty of time. Always wear a helmet and quality kit, ride fit and NEVER after drinking alcohol. Good roadcraft and courtesy identify the skilled and stylish rider. Honda endorse the law that all helmet visors must comply with BS 4110. Visors that transmit less than 50% of visible light cannot legally be used on the road.

CUSTOMIZED PARTS. Please read carefully before purchase of Customized Parts. Customized Parts are to be differentiated from Honda Genuine parts. The manufacturer and distributor of each Customized Part guarantees and warrants the function, performance, and quality on their individual terms. Therefore Honda will not take any responsibility in case of any malfunctions to the vehicle due to attachment or usage of Customized Parts. If the Customized Parts causes any defects to the vehicle itself, it is not possible to receive warranty or service for the vehicle. The attachment of Customized Parts must be done in compliance with the laws and regulations. Customized Parts must be correctly attached and used upon confirming the safety of the vehicle, under the responsibility of the vehicle owner/user. When attaching the Customized Parts, please read carefully the Instruction Manual etc. and attach correctly, and when riding the vehicle please make sure to conduct inspection beforehand, as well as regular maintenance checks. Customized Parts should be attached correctly only to specified vehicles and specified parts on the vehicle. By attaching the Customized Parts, engine characteristics or drivability could be

affected significantly. If any abnormalities during the ride, please stop immediately and conduct inspection at a dealership.

Prices are Suggested Retail Price for reference only. Actual sales price are defined at each dealership. The specifications, price etc. of Customized Parts are liable to change without advance notice. Also, it may require time for delivery, or could be discontinued without advance notice.

#### Honda Motor Europe - Motorcycles

Cain Road, Bracknell, Berkshire, RG12 1HL England insert local URL here



Honda Motor Europe sources paper responsibly from manufacturers within the FIL

